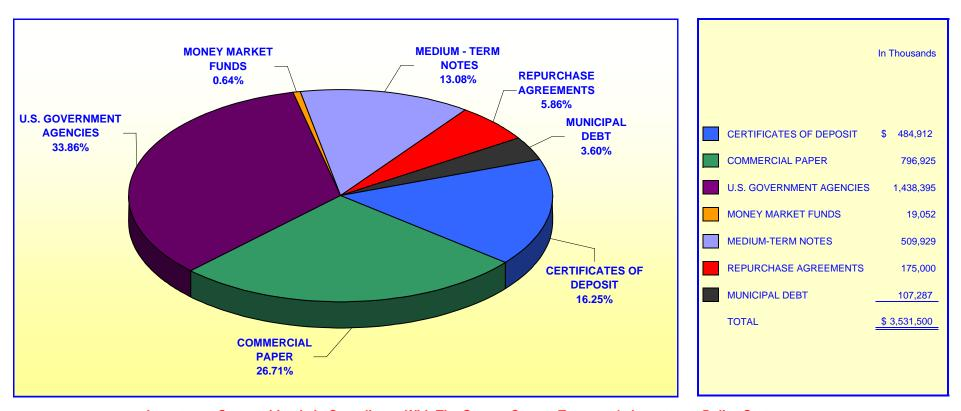
ORANGE COUNTY TREASURER - TAX COLLECTOR ORANGE COUNTY INVESTMENT POOL PORTFOLIO COMPOSITION - COMBINED **

May 31, 2006

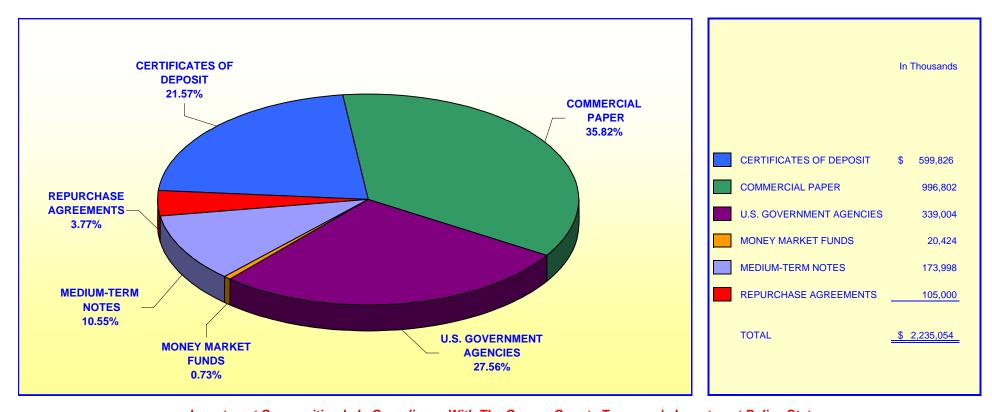


Investment Composition Is In Compliance With The Orange County Treasurer's Investment Policy Statemer

** Calculated Using Market Value at 05/31/2006

ORANGE COUNTY TREASURER - TAX COLLECTOR ORANGE COUNTY EDUCATIONAL INVESTMENT POOL PORTFOLIO COMPOSITION - COMBINED **

May 31, 2006

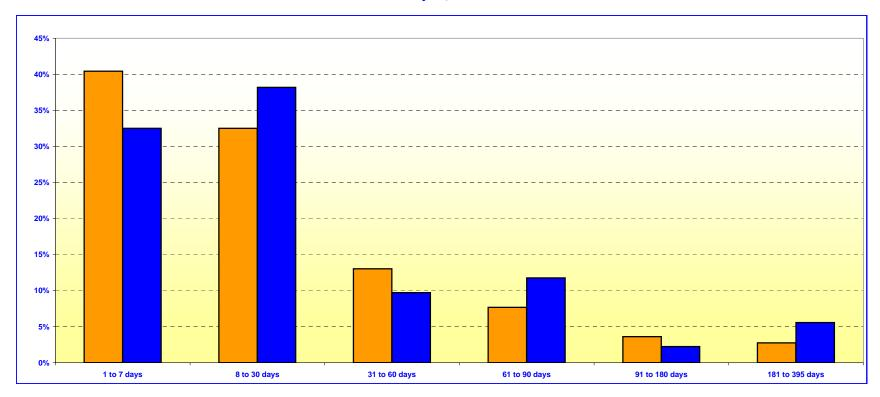


Investment Composition Is In Compliance With The Orange County Treasurer's Investment Policy Statemer

** Calculated Using Market Value at 5/31/2006

ORANGE COUNTY TREASURER - TAX COLLECTOR ORANGE COUNTY MONEY MARKET FUND AND EDUCATIONAL MONEY MARKET FUND MATURITIES DISTRIBUTION

May 31, 2006

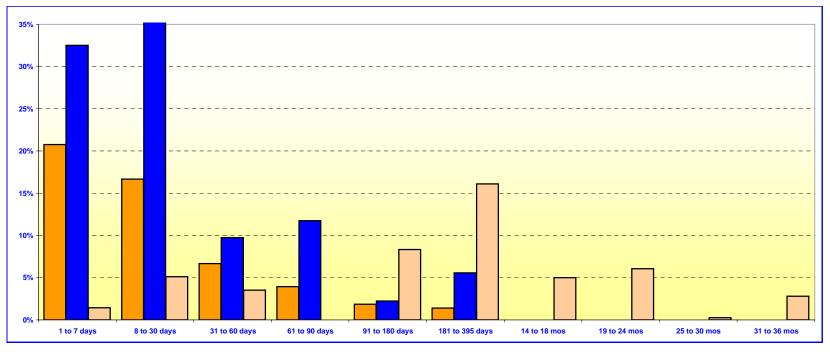


O.C. INVESTMENT POOL MONEY MARKET FUND					
	In T	housands	%		
1 TO 7 DAYS	\$	735,902	40.43%		
8 TO 30 DAYS		591,760	32.51%		
31 TO 60 DAYS		237,000	13.02%		
61 TO 90 DAYS		139,700	7.67%		
91 TO 180 DAYS		66,000	3.62%		
181 TO 395 DAYS		50,000	2.75%		
TOTAL	\$	1,820,362	100.00%		

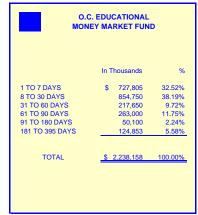
O.C. EDUCATIONAL MONEY MARKET FUND						
	In T	housands	%			
1 TO 7 DAYS	\$	727,805	32.52%			
8 TO 30 DAYS		854,750	38.19%			
31 TO 60 DAYS		217,650	9.72%			
61 TO 90 DAYS		263,000	11.75%			
91 TO 180 DAYS		50,100	2.24%			
181 TO 395 DAYS		124,853	5.58%			
TOTAL	\$	2,238,158	100.00%			

ORANGE COUNTY TREASURER - TAX COLLECTOR ORANGE COUNTY AND EDUCATIONAL INVESTMENT POOLS MATURITIES DISTRIBUTION

May 31, 2006

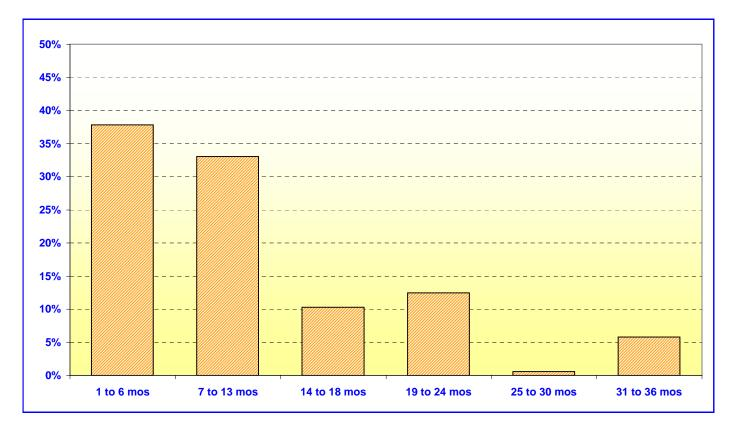


		In Thousands	9/
Money Market Fund	1 TO 7 DAYS	\$ 735,902	20.75%
Money Market Fund	8 TO 30 DAYS	591,760	16.68%
Money Market Fund	31 TO 60 DAYS	237,000	6.68%
Money Market Fund	61 TO 90 DAYS	139,700	3.94%
Money Market Fund	91 TO 180 DAYS	66,000	1.86%
Money Market Fund	181 TO 395 DAYS	50,000	1.41%
Extended Fund	1 TO 7 DAYS	51,481	1.45%
Extended Fund	8 TO 30 DAYS	181,650	5.12%
Extended Fund	31 TO 60 DAYS	125,000	3.52%
Extended Fund	61 TO 90 DAYS	0	0.00%
Extended Fund	91 TO 180 DAYS	295,000	8.32%
Extended Fund	181 TO 395 DAYS	570,932	16.10%
Extended Fund	14 TO 18 MONTHS	177,850	5.01%
Extended Fund	19 TO 24 MONTHS	215,000	6.06%
Extended Fund	25 TO 30 MONTHS	10,000	0.28%
Extended Fund	31 TO 36 MONTHS	100,000	2.82%



ORANGE COUNTY TREASURER - TAX COLLECTOR ORANGE COUNTY INVESTMENT POOL - EXTENDED FUND MATURITIES DISTRIBUTION

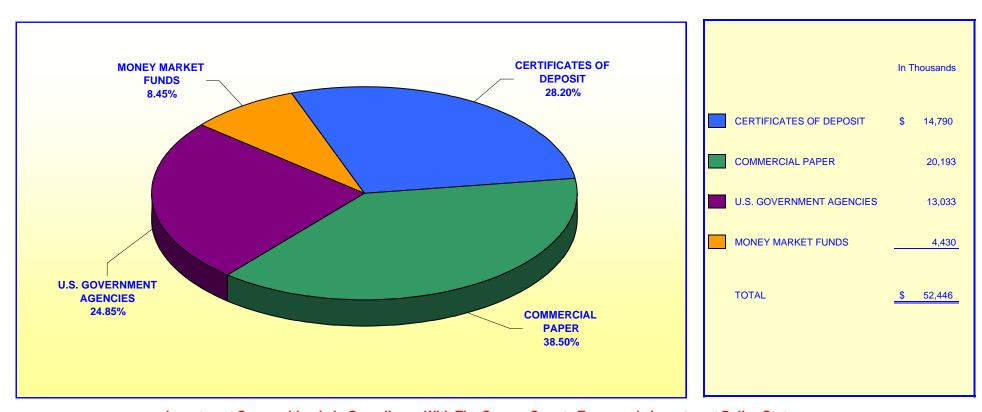
May 31, 2006



O.C. INVESTMENT POOL EXTENDED FUND					
	In Thousands %				
1 TO 6 MOS	\$	653,131	37.82%		
7 TO 13 MOS		570,932	33.06%		
14 TO 18 MOS		177,850	10.30%		
19 TO 24 MOS		215,000	12.45%		
25 TO 30 MOS		10,000	0.58%		
31 TO 36 MOS		100,000	5.79%		
TOTAL	\$	1,726,913	100.00%		

ORANGE COUNTY TREASURER - TAX COLLECTOR JOHN WAYNE AIRPORT INVESTMENT POOL PORTFOLIO COMPOSITION **

May 31, 2006

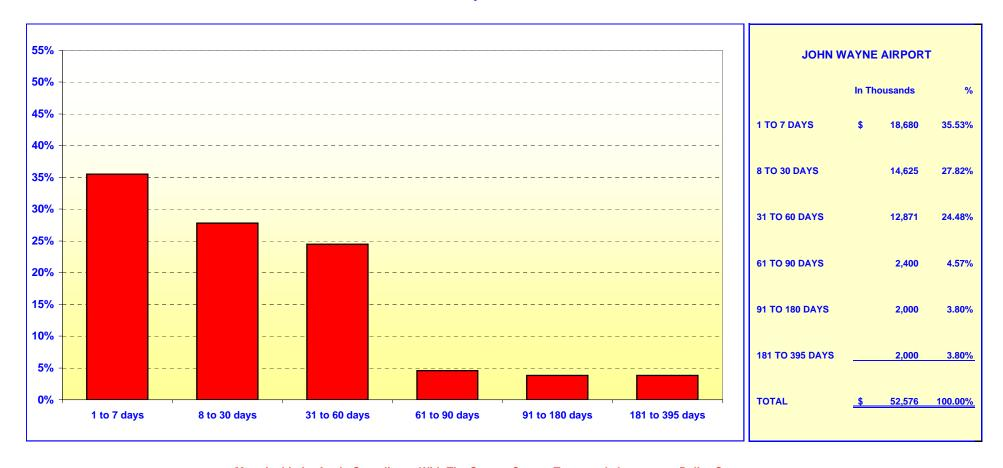


Investment Composition Is In Compliance With The Orange County Treasurer's Investment Policy Statemer

** Calculated Using Market Value at 05/3106

ORANGE COUNTY TREASURER - TAX COLLECTOR JOHN WAYNE AIRPORT INVESTMENT POOL MATURITIES DISTRIBUTION

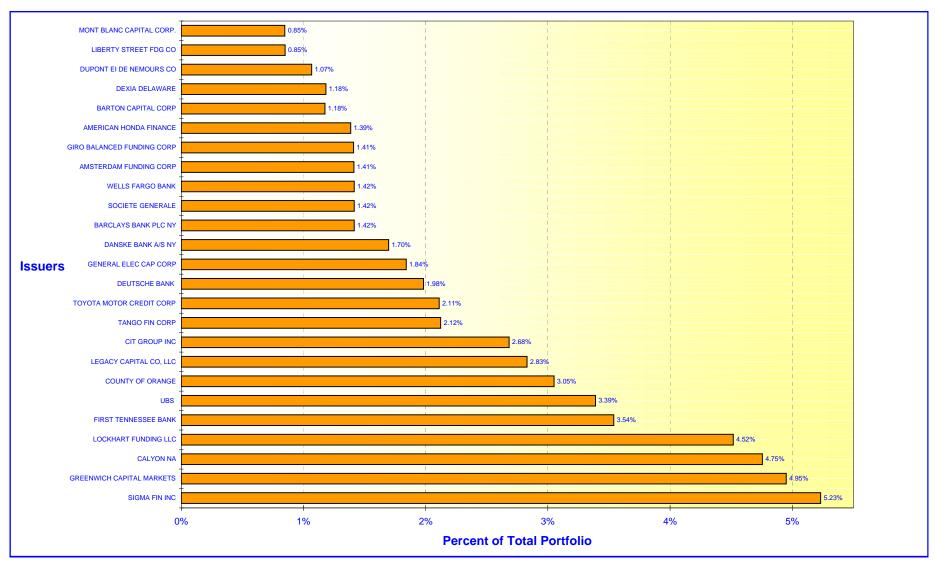
May 31, 2006



ORANGE COUNTY TREASURER - TAX COLLECTOR

ORANGE COUNTY INVESTMENT POOL - ISSUER CONCENTRATION

May 31, 2006



NOTE: See noncompliance report summary for issuers over 5%

ORANGE COUNTY TREASURER - TAX COLLECTOR

EDUCATIONAL INVESTMENT POOL - ISSUER CONCENTRATION

May 31, 2006

